# **340AJ**ARTICULATING BOOM LIFTS

### **Platform**

- 0.76 m x 1.52 m low mount platform
- Multiple function operation
- Full proportional drive joystick control with integral thumb steer switch
- Full proportional main boom and swing joystick control
- Multiple speed control for lower boom, telescope and platform rotate
- Selectable creep speed on drive / lift and swing functions
- 1.22 m articulating jib
- 180 degree powered platform rotator
- Platform console machine status light panel
- Load sensing system
- AC power cable to platform

## **Power & Transmission**

• Kubata D1105(18.5KW) diesel engine

Engine distress warning /shut down system

· Gull wing steel turntable hoods

Swing-out engine tray

Spark arresting type muffler

Control ADE®

(Advanced Design Electronics) System

Hydrostatic drive transmission

· Four wheel drive

Horn


# Functional Equipment & Accessories

- 3 degree tilt alarm and indicator light
- 9 x 20 foam filled lug tread tyres
- · Oscillating front axle
- · Lifting/tie down lugs
- Hour meter
- Ground control selector switch with key lock
- Low fuel engine cut-out
- Platform tool tray



# **Available Options**

- 0.76 m x 1.22 m low mount platform
- · Side entry with inward swing gate
- 13 mm air line to platform
- 9 x 20 foam filled non marking tyres
- 7 x 18 solid flex tyres
- 7 x 18 solid flex non marking tyres
- On-board 2,500W generator \*
- All motion alarm
- Alarm package 3
- Light package 4
- · Platform workhights
- Flashing amber beacon
- Plugs & Sockets
- Hostile environment package
- · Catalytic purifier muffler
- Corner storage tray



Low oil pressure and high coolant temperature alarms with shut-down enabled/ disabled by analyser.

Includes all-motion alarm and flashing amber beacon.

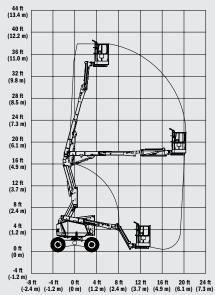
- Includes platform mounted work lights and head & tail lights.
- Includes console cover, boom wipers and cylinder bellows.
- \* Subject to imminent change





#### 340AJ ARTICULATING BOOM LIFTS

Platform Height	10.33 m
Horizontal Outreach	6.06 m
Up and Over Height	5.17 m
Swing (non continuous)	355°
Platform Capacity – Unrestricted	230 kg
Platform Rotator (Hydraulic)	180°
Jib – Overall Length	1.22 m
Jib - Range of articulation	139° (+79°/-60°)
A. Platform Size	0.76 m x 1.52 m
B. Overall Width	1.93 m
C. Tailswing (working condition)	5 cm
D. Stowed Height	2.00 m
E. Stowed Length <sup>1</sup>	5.52 m
F. Wheelbase	1.87 m
G. Ground Clearance	0.24 m
Machine weight <sup>2</sup>	4,400 kg
Maximum Ground Bearing Pressure	4.5kg/cm <sup>2</sup>
Drive Speed 4WD	5 km/h
Gradeability 4WD	45%
Tyres (Foam Filled)	9 x 20
Axle Oscillation	0.15 m
Turning Radius – Inside	1.52 m
Turning Radius – Outside	3.96 m
Diesel Engine	Kubota D1105 18.5 kW
Fuel Tank Capacity	45 L
Hydraulic System	75 L
Auxiliary Power	12V DC



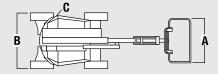
JLG Industries, Inc. is a leading designer and manufacturer of access equipment and complementary services and attachments.

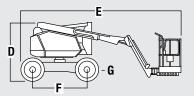
JLG has manufacturing facilities in the United States, France, Romania, China and Belgium. Customers throughout Europe, Scandinavia, Africa and the Middle East benefit from a network of dedicated sales and service operations designed to deliver the highest levels of support.

JLG is an Oshkosh **Corporation company.** 

www.jlgeurope.com

May be reduced to 3.98 m for storage / transport.
Certain options or country standards may increase weight and/or dimensions.





JLG is continually researching and developing products and reserves the right to make modifications without prior notice. All data in this document is indicative. Certain options or country standards will increase weight. Specifications may change to meet country standards or with the addition of optional equipment.